

2017 G90 Product Reference Guide

Key Features

"Genesis Complete Confidence"

Safety Technology

- 9 Airbags
- Vehicle Stability Management System:
- Electronic Stability Control
- Traction Control System
- Anti-lock Braking System
- Electronic Brake-force Distribution
- Brake Assist
- Driver Attention Alert
- Automatic Emergency Braking w/ Pedestrian Detection
- Smart Blind Spot Detection w/ Rear Cross-traffic Alert & Lane Change Assist
- Lane Keep Assist

Powertrain Technology

- 3.3-liter twin turbocharged direct-injection V6 engine
- 5.0-liter direct-injection V8 engine
- 8-speed SHIFTRONIC® automatic transmission
- HTRAC[®] All-wheel Drive (optional)
- Intelligent Drive Mode w/ Smart Shift Smart, Eco, Sport & Individual Mode
- EPA Estimated Fuel Economy:
- 17 city / 24 highway / 20 combined (3.3L RWD)
- 17 city / 24 highway / 20 combined (3.3L AWD)
- 16 city / 24 highway / 19 combined (5.0L RWD)
- 15 city / 23 highway / 18 combined (5.0L AWD)

Comfort and Convenience

 Lexicon[®] 7.1 surround-sound audio system with 17 speakers, Quantum Logic[®] Surround, and Clari-Fi[™] Music Restoration Technology

GENESIS

- 12.3-inch HD navigation system with Driver Information System multimedia controller
- Genesis Connected Services (Blue Link®)
- Wireless charger for Qi compatible devices
- · Heated and ventilated front seats with memory
- 22-way power driver's seat and 16-way power front passenger's seat
- 14-way power right rear seat and 12-way power left rear seat (5.0 Ultimate)
- Hands-free smart trunk w/ auto open
- LED headlights w/ Dynamic Bending Light (5.0 Ultimate)
- Approach lights w/ "Genesis" logo
- Three-zone Automatic Temperature Control
- Multi-view camera system
- Smart Cruise Control with stop/start
- 7-inch color LCD Multi-Information Display
- Heads-up Display

SHIFTRONIC is a registered trademark of Hyundai Motor America. Lexicon is a registered trademark of Harman International Industries,Inc.

Trim Levels and Packages

| MODEL CODE | MODELS | MSRP* |
|------------|--------------|----------|
| E1422R65 | G90 3.3T RWD | \$69,050 |
| E1422A65 | G90 3.3T AWD | \$71,550 |
| E1452R85 | G90 5.0 RWD | \$70,650 |
| E1452A85 | G90 5.0 AWD | \$73,150 |

*MSRP includes destination charges. Tax, title and license fees extra. Actual dealer prices may vary.

2017 G90 Color Chart

| | Interior – Leather Seating Surfaces | | |
|------------------|-------------------------------------|-------|--|
| Color Name | Black | Beige | |
| Casablanca White | • | • | |
| Caspian Black | • • | | |
| Manhattan Brown | - | • | |
| Santiago Silver | • | _ | |
| London Gray | • | _ | |
| Patagonia Blue | - | • | |

MECHANICAL

| | | | 5.0 Ultimate |
|---|-------------------------------------|---|--|
| 3.3L Twin Turbocharged Gasoline Direct Injection DOHC 24-valve V6 engine | | • | _ |
| 5.0L Gasoline Direct Inje | ction DOHC 32-valve V8 engine | - | • |
| Horsepower (hp @ rpm) | | 365 @ 6,000 (Premium) TBD @ TBD (Regular) | 420 @ 6,000 (Premium) TBD @ TBD (Regular) |
| Torque (lbft. @ rpm) | | 376 lbft. @ 1,300- 4,500 (Premium) TBD lbft. @ TBD (Regular) | 383 lbft. @ 5,000 (Premium) TBD lbft. @ TBD (Regular) |
| Recommended Fuel | | Unleaded/ Unleaded Premium | Unleaded/ Unleaded Premium |
| Transmission Type8-speed Electronic Automatic with SHIFTRONIC® and Paddle Shifters | | • | • |
| Intelligent Drive Mode with Smart Shift | Smart, Eco, Sport & Individual Mode | • | • |

| MECHANICAL (Cont'd) | | | | |
|--|---|-----------------------------|--------------|--|
| | | 3.3T Premium / 5.0 Ultimate | | |
| Rear-Wheel Drive | | • | | |
| HTRAC [®] All-Wheel Drive | | | 0 | |
| 4-wheel Disc Anti-lock B | rakes | | • | |
| Electronic Parking Brake | w/ Automatic Vehicle Hold | | • | |
| Rack Mounted Motor Driv | ven Power Steering | | • | |
| Power Assisted, Vehicle- | speed Sensing Steering | | • | |
| Turning Diameter (curb to | o curb, feet) | 3 | 9.2 | |
| Suspension Front | Туре | Mul | ti-link | |
| | Stabilizer Bar | 25 | mm | |
| | Genesis Adaptive Control Suspension (GACS) | | • | |
| Suspension Rear | Туре | Mul | ti-link | |
| | Stabilizer Bar | 17mm | | |
| | Genesis Adaptive Control Suspension (GACS) | | • | |
| Wheels | 19-inch Chrome Alloy | • | | |
| | Front – 19 x 8.5J | • | | |
| | Rear – 19 x 9.5J | • | | |
| Tires | Front – P245/45R19 | | • | |
| | Rear – P275/40R19 | • | | |
| Spare Tire | 19-inch alloy wheel w/ temporary spare tire | | • | |
| EXTERIOR | | | 5.0.1 | |
| | | 3.3T Premium | 5.0 Ultimate | |
| | ito-leveling, w/ Dynamic Bending Light | • | - | |
| LED Headlights, Auto-lev | eling, w/ Dynamic Bending Light | _ | • | |
| LED Daytime Running Lights | | • | • | |
| High Beam Assist | | • | • | |
| Bodycolor Heated Power-folding Mirrors with LED Turn Signal Indicators | | • | • | |
| Auto-Dimming Side Mirrors | | • | • | |
| Approach Lights with "Genesis" Logo | | • | • | |
| Forward-view Cornering Camera | | • | • | |
| Multi-view Camera | | • | • | |

• = Standard \circ = Factory Option/Option package - = Not available A = Accessory

| EXTERIOR (Cont'd) | | | | | |
|-------------------------------|--|--------------|--------------|--|--|
| | | 3.3T Premium | 5.0 Ultimate | | |
| Rearview Camera | | • | • | | |
| Front and Rear Parking A | Assistance Sensors | • | • | | |
| Wipers, Speed-Sensitive | 2-speed w/ Variable Intermittent | • | • | | |
| Rain-sensing Wipers wit | h De-icer | • | • | | |
| Power Sunroof | | • | • | | |
| Power Door Closure (all | doors) | • | • | | |
| Power Trunk Lid | | • | • | | |
| Hands-free Smart Trunk | w/ Auto Open | • | • | | |
| INTERIOR | | | | | |
| | | 3.3T Premium | 5.0 Ultimate | | |
| Capacity | 1 | 5 Pass | engers | | |
| Seating Surfaces | Nappa Leather | • | • | | |
| Front Seats | 22-way Power Driver Seat with Memory | • | • | | |
| | Power Driver-Adjustable Head Restraint | • | • | | |
| | Power Driver Seat Cushion Extension and Lumbar Support | • | • | | |
| | Power Driver Seat Shoulder and Bolster Support | • | • | | |
| | 16-way Power Passenger Seat | • | • | | |
| | Heated and Ventilated Front Seats | • | • | | |
| Rear Seats | 40/20/40 Power Reclining Rear Seats (outboard seats) | _ | • | | |
| | Heated Rear Seats (outboard seats) | • | • | | |
| | Ventilated Rear Seats (outboard seats) | - | • | | |
| | Power Adjustable Head Restraints (up/down/front/back) | - | • | | |
| | Wing-out Manually Adjustable Head Restraints | _ | • | | |
| Power Lumbar (outboard seats) | | - | • | | |
| | Power Shoulder Adjuster (outboard seats) | - | • | | |
| | Center Armrest w/ Dual Cupholders and Control Console | • | • | | |

| INTERIOR (Cont'd) | | | | |
|--|---|--------------|--------------|--|
| | | 3.3T Premium | 5.0 Ultimate | |
| Head Unit, Speakers & Amplifier | | | • | |
| Navigation | w/ 12.3-inch display, Driver Information System, NavTraffic, SiriusXM® Data Services, Travel Link®, Gracenote | • | • | |
| Driver Information System w/ multimedia controller | System w/ multimedia Control Radio, Bluetooth®, Navigation, Venicle | | • | |
| Wireless Charger | Qi compatible devices (front mounted) | • | • | |
| USB/Aux | Center Console Mounted (dual USB charging) | • | • | |
| Bluetooth [®] Hands-free P | hone System | • | • | |
| Genesis Connected Serv | ices (Blue Link®) | • | • | |
| Sunvisors | w/ Illuminated Driver and Passenger Vanity Mirror | • | • | |
| Rear Illuminated Vanity Mirrors | Dual | - | • | |
| Shift Knob | Leather-wrapped | • | • | |
| Floor Mats | Carpeted | • | • | |
| Three-zone Automatic Te | emperature Control | • | • | |
| Rear Compartment Temperature Control | | • | • | |
| Rear Seat Heater Ducts | | • | • | |
| Leather-wrapped Steering Wheel w/ Paddle Shifters | | • | • | |
| Power Tilt & Telescopic Heated Steering Wheel | | • | • | |

• = Standard \circ = Factory Option/Option package – = Not available A = Accessory

SiriusXM is a registered trademark of Sirius XM Radio Inc. Logic 7 is a registered trademark of Harman International Industries, Incorporated. iPod is a registered trademark of Apple Inc. Bluetooth is a registered trademark of Bluetooth SIG, Inc. Blue Link is a registered trademark of Hyundai Motor America.

| INTERIOR (Cont'd) | | | | |
|---|---|--------------|--------------|--|
| | | 3.3T Premium | 5.0 Ultimate | |
| Meters/Gauges | 7-inch color LCD Multi-Information Display | • • | | |
| Smart Cruise Control (w | // stop/start functionality) | • | • | |
| Heads-up Display | | • | • | |
| Power Rear Sunshade | | • | • | |
| Power Rear Side-Windo | ow Sunshades | • | • | |
| Integrated Memory System | Power front seats, outside mirrors, steering column, Heads-up Display | • | • | |
| Rear outboard memory | seats | _ | • | |
| Trip Computer (Avg. fue trip timer, trip distance) | I economy, avg. speed, range to empty, | • | • | |
| Proximity Key with Push | n-button Start | • | • | |
| Ambient LED Interior Lig | ghting (adjustable w/ 7 colors) | • | • | |
| Auto-Dimming Rearviev | w Mirror with Compass and HomeLink® | • | • | |
| SAFETY/SECURITY | | | | |
| | | All Models | | |
| 9 Airbags | Front – Driver and Passenger (2) | | • | |
| | Front – Driver and Passenger Side-impact (2) | | • | |
| | Rear – Side-impact (2) | | • | |
| | Driver Knee (1) | | • | |
| | Side Curtain (2) | | • | |
| Vehicle Stability Manag | ement w/ Pre-Collision Warning | | • | |
| Electronic Stability Cont | trol System with Traction Control System | | • | |
| Anti-lock Braking Syste | m with Electronic Brake-force Distribution | | • | |
| Brake Assist | | | • | |
| Driver Attention Alert | | | • | |
| Automatic Emergency Braking w/ Pedestrian Detection | | | • | |
| Lane Keep Assist | | | • | |
| Smart Blind Spot Detection w/ Rear Cross-traffic Alert and Lane Change Assist | | | • | |
| Tire Pressure Monitorin | g System w/ Individual Tire Pressure Indicator | | • | |

HomeLink is a registered trademark of Gentex Corporation.

| SAFETY/SECURITY (Cont'd) | | | | |
|--|--|----------|--|--|
| | All Models | | | |
| NHTSA Overall Crash Ratings | Not Ye | t Tested | | |
| NHTSA Frontal Crash Ratings (driver/passenger) | Not Ye | t Tested | | |
| NHTSA Side Crash Ratings (front /rear) | Not Ye | t Tested | | |
| NHTSA Rollover Rating | Not Ye | t Tested | | |
| DIMENSIONS/WEIGHTS/CAPACITIES | | | | |
| | All Models – Inches | | | |
| Wheelbase | 124.4 | | | |
| Overall Length | 204.9 | | | |
| Overall Width (excludes mirrors) | 75.4 | | | |
| Overall Height | 5 | 8.9 | | |
| | 3.3T Premium 5.0 Ultimate | | | |
| Curb Weight RWD/AWD (lbs) | 4,630/4,784 4,751/4,905 | | | |
| Fuel Tank (gallons) | 21.9 | | | |
| Fuel Economy/EPA-Estimated [‡] | 3.3T Premium 5.0 Ultimate | | | |
| City/Highway/Combined (MPG) | 17/24/20 (RWD)16/24/19 (RWD)17/24/20 (AWD)15/23/18 (AWD) | | | |

• = Standard \circ = Factory Option/Option package - = Not available A = Accessory

[‡] Fuel economy estimated by EPA for comparison only. Your actual mileage may vary with options, driving conditions, driving habits and the vehicle's condition.

Automatic Emergency Braking with Pedestrian Detection

Uses both cameras and radar sensors to "see" what is happening up ahead to help avoid a potential collision or reduce its impact. The system is designed to detect a vehicle or pedestrian and warn the driver of a potential collision. If the driver doesn't maneuver to avoid impact, the system will apply emergency braking.

Driver Attention Alert

Monitors the driving position to detect reckless or fatigued driving and recommend that the driver take a break. Displays driving status level in the multi-information display. Analyzes the driving pattern through vehicle signals such as steering angle, steering torque and vehicle position in traffic lane. Attracts driver's attention with a pop-up message and audible warning suggesting that the driver "consider taking a break."

Electronic Parking Brake with Automatic Vehicle Hold

When the driver brakes to a stop, the Automatic Vehicle Hold feature helps keep the brakes applied until the driver presses on the accelerator again. This feature holds the vehicle on hills or level ground. When the driver pulls away, Automatic Vehicle Hold will release.

Front and Rear Parking Assistance Sensors

Rear Parking Sensors

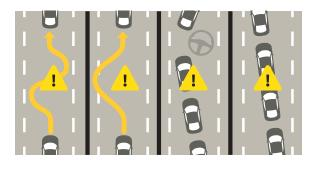
Uses sonar sensors in the rear bumper to sense objects near the rear bumper. Activates when the transmission is in Reverse. When an object is within 6 feet, the system sounds warning beeps. The beeps get faster as the vehicle approaches the object. If the object is less than 1 foot away, the warning tone sounds continuously.

Rear system is automatic

Front Parking Sensors

Front system must be turned on for use





STOP



Hands-free Smart Trunk with Auto Open

Releases the trunk lid automatically when you stand within 3 feet behind the vehicle with the Proximity Key in your possession for more than 3 seconds. This is a convenient feature, especially when your hands are full.

For "smart" trunk function: all of the doors must be closed and locked for at least 15 seconds and the driver's proximity key must have left the sensor's range, at least momentarily (like going into a store)



- Upon returning to the sensor's range, at the rear of the vehicle, the hazard warning lights will blink and a chime will sound for about 3 seconds to alert you the Proximity Key has been detected and the trunk will unlatch
- There's no need to kick or wave your foot to get the trunk to open like some other vehicles on the market

Heads-up Display

Displays all of the relevant information in the driver's line of sight.

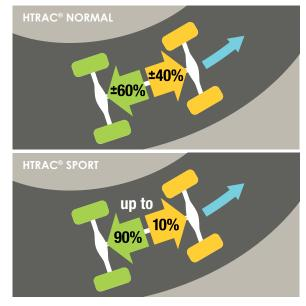
- Speed, cruise control, turn-by-turn navigation, Lane Departure Warning, Blind Spot Detection, Forward Collision Warning and speed limit can all be projected in the driver's line of sight – projected items can be turned on and off
- Heads-up Display viewing position and settings are linked into the Integrated Memory System

HTRAC[®] All-Wheel Drive (AWD)

Available on G90 AWD – this "smart" all-wheel drive system distributes power to all four wheels for the best traction. In addition, while delivering all-weather performance, HTRAC[®] is also programmed to optimize performance-oriented dry-pavement driving.

- All modes are programmed in concert with G90's Intelligent Drive Mode, which alters the steering, transmission, throttle, and Electronic Stability Control/Traction Control System to give you control tailored to each environment and condition
- Normal and Eco modes helps provide confident control in most weather conditions
- Sport mode gives a more agile feel by sending as much as 90% of the available torque to the rear wheels, for a sporty reardrive dynamic feel
- The system can direct more available torque to the rear wheels during steady-state highway cruising for reduced drivetrain frictional losses and noise to maximize fuel efficiency.





This system has a wider range of torque distribution variability than many competitive systems and has been tuned to variable conditions such as straight-line acceleration, medium- and high-speed cornering, and hill-starts.

Intelligent Drive Mode with Smart Shift

Driver selectible modes include Eco, Smart, Sport and Individual.

- Drive mode settings change chassis (suspension, steering and Electronic Stability Control) and powertrain (engine/ transmission/available AWD) response.
- Genesis proprietary "Smart Shift" technology automatically optimizes the driving mode by detecting and analyzing the driving style (accelerator pedal and steering wheel input) in real time.

Lane Departure Warning

Uses the forward camera mounted ahead of the rearview mirror to recognize lane markers. If the system detects that the vehicle is headed outside the markers, a warning light on the instrument panel flashes and an audible sound also alerts the driver.

Lane Keep Assist works with Lane Departure Warning to provide a driver-adjustable level of steering assist to help prevent inadvertent lane departure when the vehicle approaches the edge of the lane. This also alerts the driver with haptic steering wheel feedback.

Multi-view Camera System

Offers multiple viewing angles by providing a "bird's-eye" 360-degree visual around the entire vehicle. Four cameras are mounted around the vehicle:

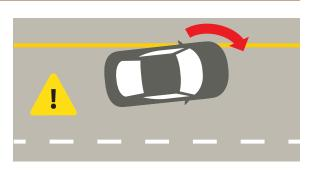
- The front camera utilizes the forward-view cornering camera
- Two cameras are installed in the side mirrors
- The standard rearview camera is integrated for the rearview angle

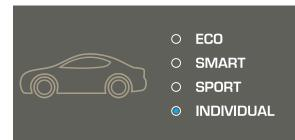
Power Door Closure

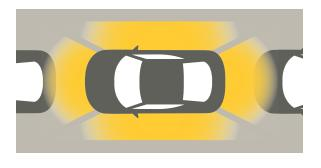
To enhance luxury and convenience, each of the four doors close automatically when the door manually approaches full closure.

 Passengers no longer have to slam doors or be concerned about completely shutting the door









Lane Change Assist measures the closing speed of an approaching vehicle in the adjacent lane to determine whether changing lanes is safe and, if not, gives the driver an audible and visual warning.

Active Blind Spot Detection Technology helps monitor traffic around the car. The system uses the Blind Spot Radar in the rear bumper to warn the driver of a vehicle in the vehicle's "blind spot." The initial alert

Rain-repelling Acoustic Laminated Glass

G90 features acoustic laminated glass, which helps make the interior quieter. In addition, thanks to their special construction, the windshield and front side windows are designed to help repel rain, plus dirt, dust, grease and liquid can be lightly wiped clean.

2017 G90 FEATURES & SPECIFICATIONS

- Acoustic glass features special sound-deadening technology to help keep the interior quiet.
- The rain-repelling coating helps water bead up and run off, which helps keep the windshield and side windows clear when it's raining for improved visibility
- This treatment is permanent and requires no special care

Rear Cross-traffic Alert (RCTA)

Alerts the driver to approaching vehicles, when backing out of a parking space, with an audible alert and warrning lights in the outside mirrors. Sensors can help detect a moving vehicle as far away as 65 feet. The system is not designed to warn the driver of smaller objects, such as pedestrians or shopping carts.

Smart Blind Spot Detection

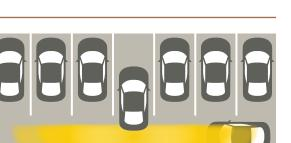
Smart Cruise Control with Stop/Start **Pre-collision Warning System**

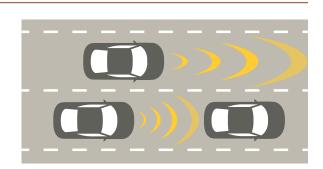
apply the left or right front brake to help avoid a collision.

Uses the front radar sensor. The system operates like a conventional cruise control on an open road to maintain a set speed. When traffic slows ahead, the system's radar senses the distance to vehicles in front, automatically applies the brakes and gently slows the vehicle to maintain a desired distance between the G90 and the vehicle ahead.

If the vehicle ahead stops and resumes in less than 3 seconds, the system will automatically resume with the selected distance. If the delay is longer, the driver must manually resume driving. Also senses the possibility of a collision, warns the driver and pre-charges the brakes to help provide maximum braking power in case of rapid deceleration.

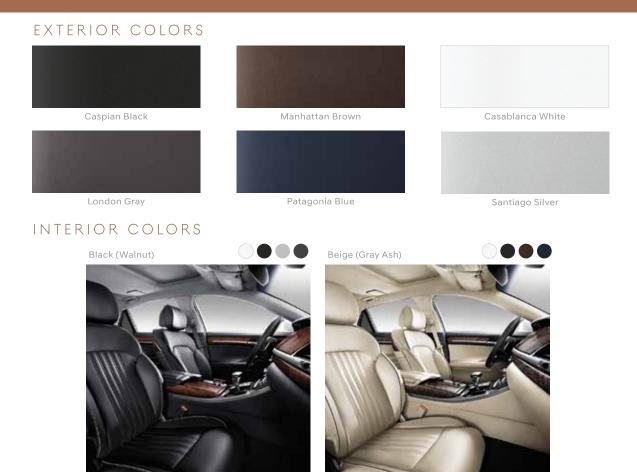












WOOD TRIMS

Gray Ash



Walnut



GENESIS COMPLETE CONFIDENCE

| POWERTRAIN LIMITED WARRANTY 10 YEARS / 100,000 MILES |
|--|
| NEW VEHICLE LIMITED WARRANTY 5 YEARS / 60,000 MILES |
| ANTI-PERFORATION WARRANTY 7 YEARS / UNLIMITED MILES |
| 24/7 ROADSIDE ASSISTANCE 5 YEARS / UNLIMITED MILES |
| COMPLIMENTARY SCHEDULED MAINTENANCE 3 YEARS / 36,000 MILES |
| GENESIS SERVICE VALET 3 YEARS / 36,000 MILES |
| GENESIS CONNECTED SERVICES 3 YEARS COMPLIMENTARY |
| MAP CARE 3 YEARS FREE ANNUAL MAP UPDATES |

2017 G90 COMPETITIVE ADVANTAGES

| Shaded = Genesis Competitive Advantage | 2017 Genesis G90 3.3T Premium | 2017 BMW 740i | 2017 Audi A8L 3.0T | 2017 Cadillac CT6 Luxury | |
|--|--|--|---------------------------------|------------------------------|--|
| Engine Type (liters) | 3.3 DOHC GDI twin-turbo V6 | 3.3 DOHC DI turbo inline-6 | 3.0 DOHC FSI supercharged V6 | 3.0 DOHC DI twin-turbo V6 | |
| Horsepower (hp @ rpm) – Premium Fuel | 365 @ 6,000 TBD @ TBD (regular fuel) | 320 @ 5,200 | 333 @ 5,300 | 404 @ 5,700 | |
| Standard Automatic Transmission | 8-speed with SHIFTRONIC® | 8-speed with sequential shift | 8-speed with Tiptronic® | 8-speed with manual mode | |
| Intelligent Drive Mode w/ Smart Shift | S – Eco, Smart, Sport, Individual | S – Eco Pro, Adaptive, Comfort, Sport, Sport+ | | | |
| Hands-free Trunk Opener | S | S | N/A | N/A | |
| Automatic Emergency Braking w/ Pedestrian Detection | S | 0 | N/A | 0 | |
| Smart Blind Spot Detection w/ Rear Cross-traffic Alert & Lane Change Assist | S | 0 | 0 | 0 | |
| Heads-up Display | S | 0 | 0 | N/A | |
| City/Highway/Combined (EPA-estimated mpg [*]) | 17/24/20 (RWD) 17/24/20 (AWD) | 21/29/24 (RWD) 19/28/22 (AWD) | 19/29/22 (AWD) | 18/26/21(AWD) | |
| MSRP (MSRP + Freight) | \$69,050 (RWD) \$71,550 (AWD) | \$82,495 (RWD) \$85,495 (AWD) \$85,495 (AWD) | | \$65,390 (AWD) | |

S = Standard 0 = Factory Option/Option package A = Dealer-Installed Accessory N/A = Not available

Tiptronic is a registered trademark of Dr. Ing. h. c. F. Porsche AG.

‡ Fuel economy estimated by EPA for comparison only. Your actual mileage may vary with options, driving conditions, driving habits and the vehicle's condition.

2017 G90 COMPETITIVE ADVANTAGES

| Shaded = Genesis Competitive Advantage | 2017 Genesis G90 5.0 Ultimate | 2017 Lexus LS 460L | 2017 BMW 750i | 2017 Mercedes-Benz S550 | 2017 Audi A8L 4.0T |
|--|--|----------------------------------|----------------------------------|-----------------------------------|----------------------------|
| Engine Type (liters) | 5.0 DOHC GDI V8 | 4.6 DOHC DSFI V8 | 4.4 DOHC DI turbo V8 | 4.7 DOHC DI twin-turbo V8 | 4.0 DOHC FSI turbo V8 |
| Horsepower (hp @ rpm) – Premium Fuel | 420 @ 6,000 TBD @ TBD (regular fuel) | 386 @ 6,400 | 445 @ 5,500 | 449 @ 5,250 | 450 @ 5,100 |
| Standard Automatic Transmission | 8-speed with SHIFTRONIC® | 8-speed with sequential shift | 8-speed with sequential shift | 9-speed 9G-Tronic | 8-speed with Tiptronic® |
| LED Headlights w/ Dynamic Bending Light | S | 0 | S | S | S |
| Automatic Emergency Braking w/ Pedestrian Detection | S | 0 | 0 | S | N/A |
| Smart Blind Spot Detection w/ Rear Cross-traffic Alert & Lane Change Assist | S | 0 | 0 | 0 | S |
| Driver Attention Alert | S | 0 | N/A | S | N/A |
| Power rear seat (outboard) with ventilation & integrated memory | S | N/A | O (memory N/A) | 0 | 0 – ventilation |
| City/Highway/Combined (EPA-estimated mpg ⁺) | 16/24/19 (RWD) 15/23/18 (AWD) | 16/24/19 (RWD) 16/23/18 (AWD) | 17/26/20 (RWD) 16/25/19 (AWD) | 18/26/21 (RWD) 16/25/20 (AWD) | 18/29/22 (AWD) |
| MSRP (MSRP + Freight) | \$70,650 (RWD) \$73,150 (AWD) | \$79,795 (RWD) \$83,280 (AWD) | \$95,595 (RWD) \$98,595 (AWD | \$97,525 (RWD) \$100,525 (AWD) | \$91,500 (AWD) |

S = Standard 0 = Factory Option/Option package A = Dealer-Installed Accessory N/A = Not available

Tiptronic is a registered trademark of Dr. Ing. h. c. F. Porsche AG.

‡ Fuel economy estimated by EPA for comparison only. Your actual mileage may vary with options, driving conditions, driving habits and the vehicle's condition.

GENESIS RESOURCE LIST

Bluetooth Phone Compatibility Websitewww.GenesisBluetooth.comBluetooth Pairing Helpwww.jciblueconnect.comCustomer Websitewww.Genesis.comGenesis on YouTubeGenesisUSA